

# **Biomedical Engineering**

Where the boundaries between disciplines fade!

PhD Admissions Brochure (2023)



## PhD Admissions @ Biomedical Engineering



The Department of Biomedical engineering at Indian Institute of Technology Hyderabad (IITH) welcomes applications from suitably qualified and highly motivated students, willing to pursue research in the following research areas.

- Biomedical Imaging
- Biomicrofluidics & Biomechanics
- Regenerative Medicine & Stem Cell Research
- Nano Medicine & Regenerative Medicine
- Computational Neurosciences
- Bio-nanotechnology & Nanomedicine
- Biofabrication & Tissue Engineering
- Neurotechnology & Neuroscience
- Computational Systems Biology and Biomechanics
- Ultrasound Imaging & Therapeutics
- Biomedical Informatics & Healthcare



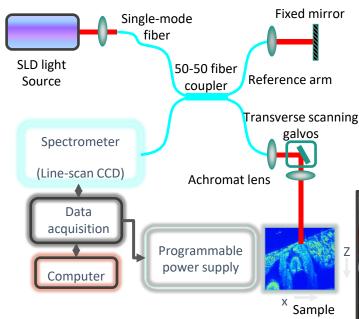
**IITH Hostels** 

## **Biomedical imaging**

## मारतीय प्रौद्योगिकी संस्थान हैटरावाद Indian institute of Echnology Hyderabad


### Dr. Renu John

- Novel non-invasive bio-imaging techniques
- Coherence imaging and microscopy techniques
- Molecular contrast agents and Targeted molecular imaging
- Nanoparticles
- Targeted drug delivery and Biophotonics applications





Lab website




### **Biomicrofluidics and Biomechanics**




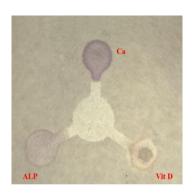
### Dr. Harikrishnan Narayanan Unni

- Microfluidics and Lab on Chip for Bioengineering
- Lab on Chip for protein aggregation modelling
- Computational Biophysics and Systems Biology
- Computational Biomechanics











muPADs- Paper analytic devices



**EWOD Electrode patterns** 



White matter Strain distribution
- impact loading - FEM study

## Regenerative Medicine & Stem Cell (RMS)



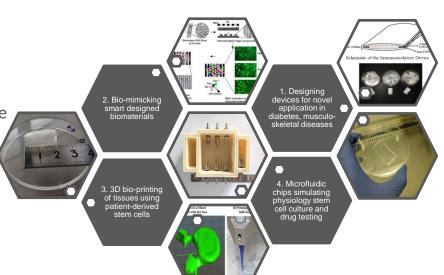
### Dr. Subha Narayan Rath

 Evaluation of in vitro stem cellbiomaterial interactions using micropatterning and nanofibers

 In vivo like bioreactor use for tissue development

 Molecular biological analysis of angiogenesis, osteogenesis, and evaluation of diabetic cell therapy

 Application of 3D-cell printing for regeneration of vascularized and osteo-chondral tissues.



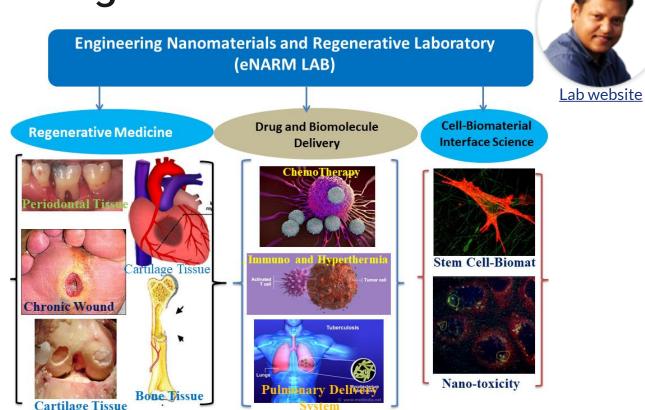


Lab website

## Nano Medicine & Regenerative Medicine

### Dr. Jyotsnendu Giri

- Novel Biomaterials for Tissue Engineering
- Micro/nano system for vaccine development
- Immunoengineering
- Cancer therapeutics
- Stem Cell Engineering
- Drug Delivery



## **Computational Neurosciences**

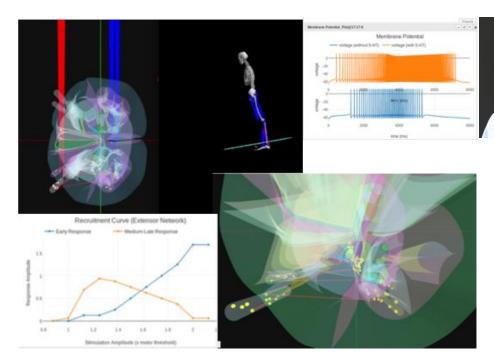


### Dr. Mohan Raghavan

Spine Labs is focused on developing platform technologies around Neural simulation of human motor circuitry and afferent fibres. We use these simulation based technologies for advancing

- Clinical Practice & Medical device development
- Robotics and Neuromorphic technologies
- Basic science and Education

Note: Candidates with a background in programming, mechanical engg or any other quantitative sciences are preferred!!



Lab website

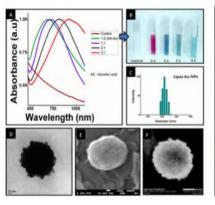
## **Bio-nanotechnology and Nanomedicine**



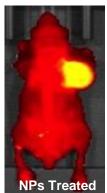
### **Dr. Aravind Kumar Rengan**

- Organo-inorganic nanohybrids for Photothermal therapy
- Cancer Nanotechnology
- Nanotoxicology
- Triggered/Targeted Drug Delivery
- Theranostic applications

### Targeted Nano Theranostics

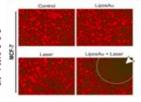




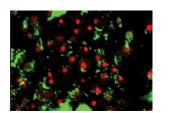





Lab website




X-Ray contrast





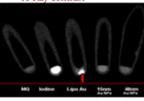












## **Biofabrication and Tissue Engineering**

### **Dr. Falguni Pati**

- 3D bioprinting of tissue/organ constructs for tissue engineering and regenerative medicine
- In vitro tissue/organ models for fundamental study and drug/toxicity testing
- Development of novel bioprintable biomaterial and bioink formulation
- 3D cell and tissue printing for personalized medicine
- 3D printed customized and personalized orthosis and prosthesis



Lab website






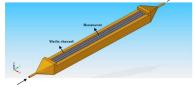





Tissue/Organ-derived bioink for 3D bioprinting









CAD Model and 3D printed structures of next generation miniature bioreactor

## **Neurotechnology and Neuroscience**



### **Dr. Kousik Sarathy Sridharan**

- Neuroimaging of the brain & peripheral electrophysiology
- Invasive and non-invasive neuromodulation for neurological and psychiatric disorders
- Intraoperative Neuromonitoring support systems

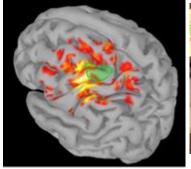






Lab website









Stroke rehabilitation



Intra-opertative neuromonitoring



Disorders of

Diagnostics for consciousness neuromuscular disorders

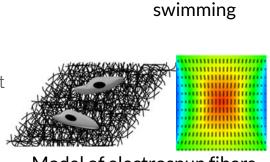
## **Computational Systems Biology and Biomechanics**

### Dr. Mohd Suhail Rizvi

We utilize theoretical and computational approaches to study the biological systems in physiological contexts as well as in their engineered analogues. Our research focus includes



- Mechanics of active suspensions
- Systems biology of embryonic development
- Mechanotransduction in tissue engineering

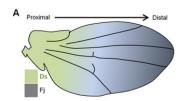


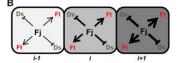
Mechanics of algal





Lab website





Mathematical model of Planar Cell Polarity

## **Ultrasound Imaging & Therapeutics**

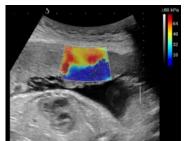


### Dr. Avinash Eranki

My lab is focused on developing:

- Image-guided Therapeutic Ultrasound (FUS/HIFU) techniques for cancer therapy
- Liquid biopsy using Focused Ultrasound
- Ultrasound-based drug delivery
- Ultrasound Imaging for musculoskeletal applications & placental & fetal applications

**Ultrasound for Maternal/Fetal & Rehabilitation Applications** 



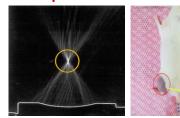




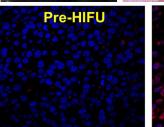


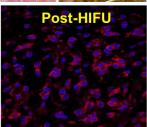
<u>Lab website</u>

Therapeutic Ultrasound for Cancer Therapy









## **Biomedical Informatics & Healthcare**



### Dr. Nagarajan Ganapathy

My lab is focuses on the solutions for

Informatics Lab

Digital Health / Artificial Intelligence (AI) for healthcare / Machine Learning / Pattern Recognition/
Explainable AI Biomedical

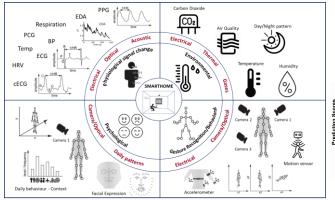
Affective Computing /
Pervasive computing /
Mental Health / Human
Wellbeing / Behaviour
analytics

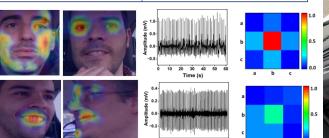
Biomedical Devices / Wearables / Sensors/ Imaging / Biomedical Signals and Imaging Analytics Internet of medical things / Smart spaces / Big Data – Privacy, Ethics / Regulations and medical standards





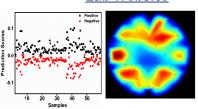








Lab website





## Eligibility criteria



- 1. M.Tech./M.E./M.S.(Engineering/Technology)/MSc/MBBS/BDS degree in the respective or allied areas
- 2. Candidates with Bachelor's degree in Engineering/Technology or Master's degree in Sciences in an allied area and possessing a valid GATE score may also apply
- 3. For those who have not yet completed their qualifying examination, marks up to the 7th semester/3rd year (for B.Tech students) and 3rd semester/1st year for PG students will be considered
- 4. Candidates with CSIR-NET-JRF / UGC-NET-JRF award for Research fellowship or equivalent or GATE Qualification are encouraged to apply
- 5. Please note that a stringent criteria may be used based on the marks in previous degrees in short-listing candidates to be called for interview.

### **General information**



- Residency requirement is compulsory for external registrants to complete the required course credits (a minimum of four (4) courses) in the first year
- Applicants working in reputed R&D Organizations/Laboratories are eligible to apply
- Such applicants (a) need to be deputed on leave by the parent organization/department (b)
  do not require GATE qualification, and (c) will not be paid any assistantship or scholarship by
  IIT Hyderabad.
- Selection process is purely merit based and candidate will be tested in interview
- Application fees and details are available on IITH web page (<u>www.iith.ac.in</u>)
- Create login id and apply online on IITH website www.iith.ac.in/phdadmissions

### **Contact details**



### Dr. Aravind Kumar Rengan

Department of Biomedical Engineering, IIT Hyderabad

**Phone no.**: 040-2301-6106

Email: <a href="mailto:bme\_admissions@iith.ac.in">bme\_admissions@iith.ac.in</a>

www.iith.ac.in

https://bme.iith.ac.in/